

# **Thailand Futures Exchange**

### **2018 TFEX STATISTICS HIGHLIGHTS**

#### **Derivatives**

- Derivatives total volume surpasses 100 million contracts, an increase of 32.19% from a year earlier reaching an average daily volume of 426,213 contracts.
- SET50 Index Futures average daily volume (ADV) increases
   61.63% from the previous year to 173,649 contracts while SET50
   Index Options average daily volume (ADV) increases
   25.96% from the previous year to 5,561 contracts.
- Total open Interest fell 13.25% to 2,440,223 contracts at the end of December from a year earlier.

### **Products and Services Development**

 TFEX launched Gold Online Futures on 5 November 2018 with year end ADV at 2,326 contracts. The new gold contracts tracks the LBMA Gold Price (99.5% purity) and is traded and cashsettled in Thai Baht.

# TRADING STATISTICS

Unit : Contracts

	2018		20	017
Contracts	Volume	Open Interest	Volume	Open Interest
Futures	103,059,680	2,421,784	77,908,893	2,777,097
SET50	42,544,040	241,787	26,321,073	318,464
Single Stock	55,332,444	2,134,802	47,480,762	2,393,257
Gold	4,268,013	23,815	3,691,785	50,637
Gold-D	106,443	488	57,770	1,068
Gold Online	88,411	2,205	N/A	N/A
RSS3D	34,482	60	10,613	521
USD	685,847	18,627	346,890	13,150
Options	1,362,520	18,439	1,081,681	35,939
SET50	1,362,520	18,439	1,081,681	35,939
Total Volume	104,422,200	2,440,223	78,990,574	2,813,036

#### Volume **Total Market Daily Average Volume** Open Interest (Contracts) (Contracts) 426.213 Daily Average Volume (Left) 3.000.000 450.000 Open Interest (Right) 400,000 2,500,000 350,000 2.000.000 300.000 250,000 199,749 1,500,000 200,000 147,025 150,000 1,000,000 100.000 500,000 50,000 0 2014 2018 **Investor Breakdown**



## **TOP 20 MEMBER RANKING**

Unit: Contracts

		Unit : Contracts
Rank	Members	%
1	KGI SECURITIES	10.28%
2	PHATRA SECURITIES	8.01%
3	JPMORGAN SECURITIES	7.66%
4	YUANTA SECURITIES	6.33%
5	BUALUANG SECURITIES	5.98%
6	KTB SECURITIES	5.39%
7	PHILLIP SECURITIES	4.77%
8	COUNTRY GROUP SECURITIES	4.63%
9	APPLE WEALTH SECURITIES	4.44%
10	KASIKORN SECURITIES	4.43%
11	THANACHART SECURITIES	3.81%
12	MAYBANK KIM ENG SECURITIES	3.42%
13	CLASSIC AUSIRIS INVESTMENT	3.13%
14	SCB SECURITIES	2.29%
15	RHB SECURITIES	2.23%
16	FINANSIA SYRUS SECURITIES	2.23%
17	AEC SECURITIES	2.14%
18	CREDIT SUISSE SECURITIES	1.87%
19	CAPITAL NOMURA SECURITIES	1.84%
20	KT ZMICO SECURITIES	1.75%















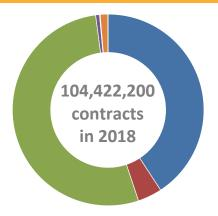


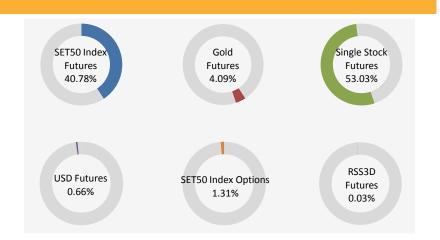
For more information: www.TFEX.co.th



# **Thailand Futures Exchange**

### **VOLUME BREAKDOWN 2018**





### **TOP 5 MEMBERS RANKING SET50 INDEX FUTURES**

Unit - Contracts

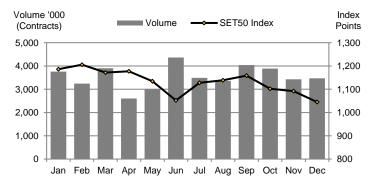
Rank	Member	%
1	KGI SECURITIES	14.88%
2	KTB SECURITIES	9.51%
3	JPMORGAN SECURITES	9.35%
4	CREDIT SUISSE SECURITIES	7.20%
5	PHILLIP SECURITIES	4.59%
Top 5 Total		45.54%

### **TOP 5 MEMBERS RANKING SINGLE STOCK FUTURES**

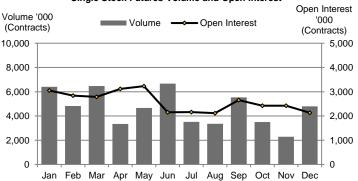
Unit: Contracts

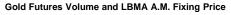
		OTILL CONTRACTS
Rank	Member	%
1	PHATRA SECURITIES	11.46%
2	KGI SECURITIES	9.41%
3	THANACHART SECURITIES	7.87%
4	BUALUANG SECURITIES	7.01%
5	KASIKORN SECURITIES	6.80%
Top 5 Total		42.55%

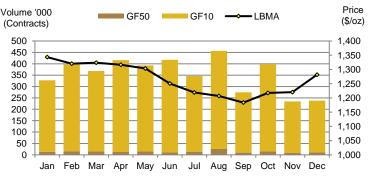
### SET50 Index Futures Volume and Price Movement



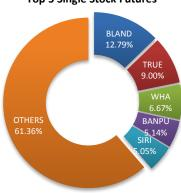
### Single Stock Futures Volume and Open Interest







### **Top 5 Single Stock Futures**



**Business Development**DerivativesDepartment@set.or.th

Information Services
InfoProducts@set.or.th

**Direct Market Access**Paranee@set.or.th

Clearing House DerivativesClearingUnit@set.or.th